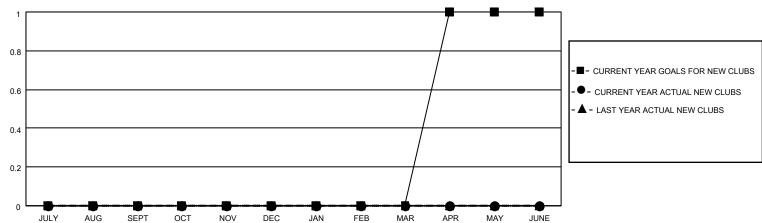
MONTHLY MEMBERSHIP PROGRESS REPORT

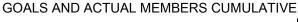
LOCATION TENNESSEE

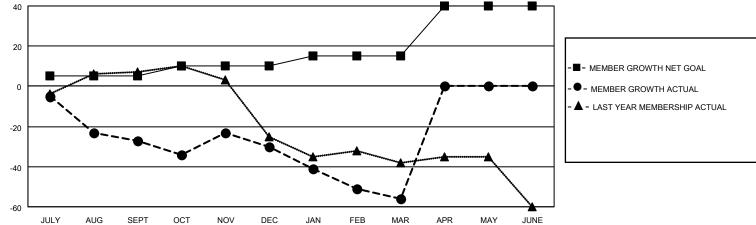
District 12 I

Clubs				Members				
	RESULTS FOR	R 2020-2021		RESULTS FOR 2020-2021				
QUARTER	NEW CLUB GOAL	NEW CLUBS	DROPPED CLUBS	QUARTER MEMB	ER GROWTH NET GOAL	MEMBER GROWTH ACTUAL	DROPPED MEMBERS ACTUAL (including transfers)	
JULY/AUG/SEPT	0	0	0	JULY/AUG/SEPT	5	13	40	
OCT/NOV/DEC	0	0	0	OCT/NOV/DEC	5	27	28	
JAN/FEB/MAR	0	0	1	JAN/FEB/MAR	5	13	39	
APR/MAY/JUNE	1	0	0	APR/MAY/JUNE	25	0	0	

GOALS AND ACTUAL NEW CLUBS CUMULATIVE







DROPPED CLUBS: 1		21 CLUBS OF 37 ADDED 1 OR MORE NEW MEMBERS	GENDER DISTRIBUTION		
		NEW MEMBERO	MALE	568 (65.97%)	
			FEMALE	293 (34.03%)	
DROPPED MEMBERS				,	
DECEASED	11	CLICK HERE FOR CUMULATIVE	TOTAL FAMILY UNIT MEMBERS		207
CLUB CANCELLED	9	MEMBERSHIP DATA	FAMILY MEMBERS PAYING HALF DUES		
OTHER	87				105
TOTAL	107				

Results as of: 3/31/2021